# 2021-22 Texas Academic Performance Report (TAPR)

District Name: AUSTIN ISD

This page is intentionally blank.

## Texas Education Agency 2021-22 STAAR Performance (TAPR) EASTSIDE MEMORIAL ECHS (227901019) - AUSTIN ISD - TRAVIS COUNTY

	School Year		District	Campus	African American	Hispanic	White	American Indian		Pacific Islander		Ed	Ed	Continu- ously Enrolled	ously	Econ	EB €EL (Current & Monitored)
At Meets Grade Level or Above	2022	42%	42%	23%	21%	21%	44%	-	50%	-	*	22%	*	29%	11%	24%	18%
	2021	37%	34%														

#### EASTSIDE MEM


Due to the can

	School Year	State	District	Campus
				Schoo
End of Course English II	2022	71	72	69
	2019	69	71	65
End of Course Algebra I	2022	67	68	64
	2019	75	81	92
All Grades Both Subjects	2022	74	76	67

#### N ISD - TRAVIS COUNTY

2019 progress data are shown.

			/								
		ıcan ıdian	Asian	Pacific Islander	Two or More Races	Special Ed (Current)	Ed	Continu- ously Enrolled	ously	Econ	(Cun & Monitored)
	_	emic Grow	th Sco	re by Gra	de and	Subject					
	S	-	*	-	-	73	-	72	59	69	63
	/ -	-	*	-	-	55	*	65	68	66	67
	*	-	*	-	-	60	-	71	46	66	65
91	*	-	*	-	*	83	-	91	97	92	95
68	67	-	*	-	-	69					




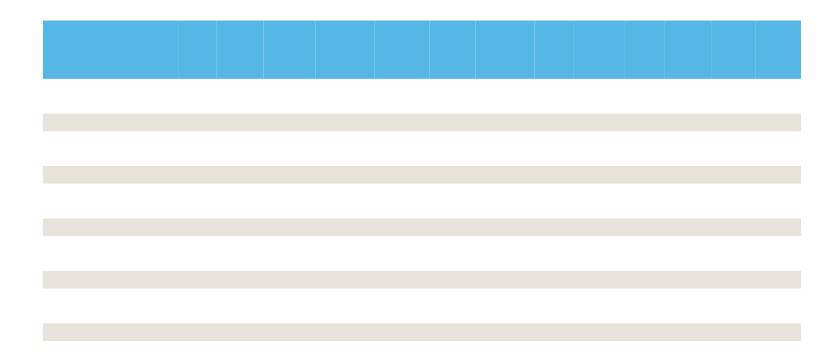
## Texas Education Agency 2021-22 STAAR Participation (TAPR) EASTSIDE MEMORIAL ECHS (227901019) - AUSTIN ISD - TRAVIS COUNTY

		-	-			
State District	African Campus American	Hispanic Whit	American te			

## Texas Education Agency 2021-22 STAAR Participation (TAPR) EASTSIDE MEMORIAL ECHS (227901019) - AUSTIN ISD - TRAVIS COUNTY

	State	District	Campus	African American	Hispanic	White	American Indian		Pacific Islander		Special Ed (Current)	Ed	Continu- ously Enrolled	Non- Continu- ously Enrolled	Econ Disadv	EB €EL (Current & Monitored)
Not Included in Accountability: Mobile	4%	2%	5%	6%	5%	*	-	*	-	-	8%	*	0%	16%	4%	5%
Not Included in Accountability: Other Exclusions	0%	0%	0%	0%	0%	*	-	*	-	-	0%	*	0%	0%	0%	0%
Not Tested	12%	36%	14%	17%	15%	*	-	*	-	-	8%	*	14%	14%	15%	11%
Absent	2%	3%	0%	0%	0%	*	-	*	-	-	0%	*	0%	0%	0%	0%
Other	10%	33%	14%	17%	15%	*	-	*	-	-	8%	*	14%	14%	15%	11%
Science																
Assessment Participant	87%	58%	88%	88%	88%	83%	-	*	-	*	87%	*	86%	94%	86%	85%
Included in Accountability	84%	57%	83%	76%	84%	83%	-	*	-	*	78%	*	85%	77%	80%	83%
Not Included in Accountability: Mobile	3%	2%	5%	12%	4%	0%	-	*	-	*	9%	*	1%	16%	6%	2%
Not Included in Accountability: Other Exclusions	0%	0%	0%	0%	0%	0%	-	*	-	*	0%	*	0%	0%	0%	0%
Not Tested	13%	42%	12%	12%	12%	17%	-	*	-	*	13%	*	14%	6%	14%	15%
Absent	2%	3%	0%	0%	0%	0%	-	*	-	*	0%	*	0%	0%	0%	0%
Other	10%	38%	12%	12%	12%	17%	-	*	-	*	13%	*	14%	6%	14%	15%
Social Studies																
Assessment Participant	87%	56%	89%	81%	91%	100%	*	*	-	*	79%	*	93%	83%	88%	92%
Included in Accountability	84%	55%	85%	76%	88%	83%	*	*	-	*	79%	*	91%	76%	87%	90%
Not Included in Accountability: Mobile	3%	1%	4%	5%	3%	17%	*	*	-	*	0%	*	1%	7%	1%	2%
Not Included in Accountability: Other Exclusions	0%	0%	0%	0%	0%	0%	*	*	-	*	0%					





#### Texas Education Agency 2021-22 College, Career, and Military Readiness (CCMR) (TAPR) EASTSIDE MEMORIAL ECHS (227901019) - AUSTIN ISD - TRAVIS COUNTY

## Texas Education Agency 2021-22 CCMR-Related Indicators (TAPR) EASTSIDE MEMORIAL ECHS (227901019) - AUSTIN ISD - TRAVIS COUNTY

	Academic Year		District	Campus	African American	Hispanic		American Indian		Pacific Islander		Special Ed	Econ Disadv	EB/EL
Social Studies	2021	42.2%	67.8%	0.0%	*	*	*	-	-	-	-	-	0.0%	*
	2020	52.3%	74.6%	0.0%	*	0.0%	*	-	*	-	-	-	0.0%	0.0%
SAT/ACT{Results (Annual Graduat	es)													
Tested	2020-21	70.8%	92.6%	93.9%	90.9%	100.0%	75.0%	-	*	-	-	80.0%	92.1%	82.1%
	2019-20	76.7%	97.6%	92.7%	60.0%	89.9%	*	-	-	-	?	80.0%	100.0%	92.7%
At/Above€Criterion for All Examinees	2020-21	32.9%	44.8%	6.5%	0.0%	8.3%	0.0%	-	*	-	-	0.0%	6.9%	0.0%
	2019-20	35.7%	47.5%	1.3%	0.0%	1.6%	0.0%	-	-	-	*	0.0%	1.5%	0.0%
Average (SAT(Score (Annual Gradu	iates)													
All Subjects	2020-21													

## Texas Education Agency 2021-22 Student Information (TAPR) EASTSIDE MEMORIAL ECHS (227901019) - AUSTIN ISD - TRAVIS COUNTY

	IVICITI	Membership			Enrollment			
Car	mpus			Car	npus			
Count	Percent	District	State	Count	Percent	District	State	
7	1.3%	0.1%	0.6%					
46	7.2%	7.6%	5.0%	46	7.2%	7.6%	5.0%	
0	0.0%	0.1%	0.3%	0	0.0%	0.1%	0.3%	
22	3.5%	1.1%	1.1%	22	3.5%	1.1%	1.1%	
75	11.8%	5.7%	2.0%	75	11.8%	5.6%	2.0%	
0	0.0%	0.0%	0.3%	0	0.0%	0.0%	0.3%	
	Count 7 46 0 22 75	7 1.3% 46 7.2% 0 0.0% 22 3.5% 75 11.8%	Count         Percent         District           7         1.3%         0.1%           46         7.2%         7.6%           0         0.0%         0.1%           22         3.5%         1.1%           75         11.8%         5.7%	Count         Percent         District         State           7         1.3%         0.1%         0.6%           46         7.2%         7.6%         5.0%           0         0.0%         0.1%         0.3%           22         3.5%         1.1%         1.1%           75         11.8%         5.7%         2.0%	Count         Percent         District         State         Count           7         1.3%         0.1%         0.6%           46         7.2%         7.6%         5.0%         46           0         0.0%         0.1%         0.3%         0           22         3.5%         1.1%         1.1%         22           75         11.8%         5.7%         2.0%         75	Count         Percent         District         State         Count         Percent           7         1.3%         0.1%         0.6%	Count         Percent         District         State         Count         Percent         District           7         1.3%         0.1%         0.6%	

#### Texas Education Agency 2021-22 Student Information (TAPR) EASTSIDE MEMORIAL ECHS (227901019) - AUSTIN ISD - TRAVIS COUNTY

	Non-Special Education Rates			Special Education Rates		
Student Information	Campus	District	State	Campus	District	State
Retention Ra	ates by G	rade:				
Kindergarten	-	0.7%	1.9%	-	2.6%	5.2%
Grade 1	-	0.7%	2.9%	-	1.3%	4.2%
Grade 2	-	0.5%	1.7%	-	1.6%	2.2%
Grade 3	-	0.5%	1.0%	-	0.3%	1.0%
Grade 4	-	0.1%	0.7%	-	0.5%	0.7%
Grade 5	-	0.1%	0.5%	-	0.9%	0.7%
Grade 6	-	0.2%	0.6%	-	0.4%	0.6%
Grade 7	-	0.2%	0.7%	-	0.2%	0.7%
Grade 8	-	0.2%	0.6%	-	0.4%	0.8%
Grade 9	5.6%	5.4%	10.5%	5.0%	7.1%	14.1%

Class Size Averages by Grade and Subject (Derived from teacher responsibility records):

Class Size Information	Campus	District	State
Elementary:			
Kindergarten	-	17.5	18.7
Grade 1	-	16.9	18.7
Grade 2	-	15.7	18.6
Grade 3	-		

## Texas Education Agency 2021-22 Staff Information (TAPR) EASTSIDE MEMORIAL ECHS (227901019) - AUSTIN ISD - TRAVIS COUNTY

	Campus	Campus		
Staff Information	Count/Average	Percent	District	State
Over 30 Years Experience	1.5	4.3%	3.2%	2.9%
Number of Students per Teacher	18.3	n/a	13.8	14.6

Staff Information	Campus	District	State
Experience of Campus Leadership:			
Average Years Experience of Principals	5.0	6.6	

#### Texas Education Agency 2021-22 Staff Information (TAPR) EASTSIDE MEMORIAL ECHS (227901019) - AUSTIN ISD - TRAVIS COUNTY

	Cam	npus		
Program Information	Count	Percent	District	State
Special Education	7.5	21.5%	16.6%	9.6%
Other	3.2	9.2%	8.5%	3.5%

- Indicates there are no students in the group.
- \* Indicates results are masked due to small numbers to protect student confidentiality.
- \*\* When only one student disability or assessment group is masked, then the second smallest student disability or assessment group is masked regardless of size.

  n/a Indicates data reporting is not applicable for this group.
- ? Indicates that the data for this item were statistically improbable or were reported outside a reasonable range.

Link to: PEIMS Financial Standard Reports 2020-21 Financial Actual Report

(To open link in a new window, press the "Ctrl" key and click on the link.)