# 2020-21 Texas Academic Performance Report (TAPR)

District Name: AUSTIN ISD


Campus Name: PEREZ EL

Campus Number: 227901190


2021 Accountability Rating: Not Rated: Declared State of Disaster

This page is intentionally blank.

# Texas Education Agency 2020-21 STAAR Performance (TAPR)



Texas Education Agency




# Texas Education Agency 2020-21 STAAR Performance (TAPR)

# Texas Education Agency 2018-19 Progress (TAPR) PEREZ EL (227901190) - AUSTIN ISD - TRAVIS COUNTY



Texas Education Agency



#### Texas Education Agency 2020-21 Bilingual Education/English as a Second Language (Current EB Students/EL) (TAPR) PEREZ EL (227901190) - AUSTIN ISD - TRAVIS COUNTY

Due to the cancellation of spring 2020 STAAR, 2021 and 2019 STAAR data are shown.

- \* Indicates results are masked due to small numbers to protect student confidentiality.
- Indicates there are no students in the group.
- Blank cell indicates there are no data available in the group.

#### Texas Education Agency 2020-21 Attendance, Graduation, and Dropout Rates (TAPR) PEREZ EL (227901190) - AUSTIN ISD - TRAVIS COUNTY

	State	District	Campus	African American	Hispanic	White	American Indian		Pacific Islander		Special Ed	Econ Disadv	EB/EL
Graduates, TxCHSE, and Continuers	93.9%	97.2%	-	-	-	-	-	-	-	-	-	-	-
Class of 2018	Class of 2018												
Graduated	92.2%	95.8%	-	-	-	-	-	-	-	-	-	-	-
Received TxCHSE	0.6%	0.7%	-	-	-	-	-	-	-	-	-	-	-
Continued HS	1.1%	0.5%	-	-	-	-	-	-	-	-	-	-	-
Dropped Out	6.1%	3.0%	-	-	-	-	-	-	-	-	-	-	-
Graduates and TxCHSE	92.8%	96.5%	-	-	-	-	-	-	-	-	-	-	-
Graduates, TxCHSE, and Continuers	93.9%	97.0%	-	-	-	-	-	-	-	-	-	-	-
6-Year Extended Longitudinal Rate (Gr 9-12)													
Class of 2018													
Graduated	92.6%	96.1%	-	-	-	-	-	-	-	-	-	-	-
Received TxCHSE	0.7%	0.8%	-	-	-	-	-	-	-	-	-	-	-
Continued HS	0.6%												

#### Texas Education Agency 2020-21 Attendance, Graduation, and Dropout Rates (TAPR) PEREZ EL (227901190) - AUSTIN ISD - TRAVIS COUNTY

										Two or	_		
	State	District	Campus	African American	Hispanic		American Indian		Pacific Islander			Econ Disadv	EB/EL
Class of 2020	83.5%	91.2%	-	-	-	-	-	-	-	-	-	-	-
Class of 2019	83.5%	90.3%	-	-	-	-							



#### Texas Education Agency 2020-21 College, Career, and Military Readiness (CCMR) (TAPR) PEREZ EL (227901190) - AUSTIN ISD - TRAVIS COUNTY


There is no data for this campus.

Texas Education Agency

# Texas Education Agency 2020-21 Other Postsecondary Indicators (TAPR) PEREZ EL (227901190) - AUSTIN ISD - TRAVIS COUNTY

There is no data for this campus.

#### Texas Education Agency 2020-21 Student Information (TAPR) PEREZ EL (227901190) - AUSTIN ISD - TRAVIS COUNTY



# Texas Education Agency 2020-21 Student Information (TAPR) PEREZ EL (227901190) - AUSTIN ISD - TRAVIS COUNTY

	Me						Enrollment			
	Car	Campus				Campus				
Student Information	Count	Percent	District	State	Count	Percent	District	State		
Homeless	2	0.4%	0.8%	1.1%	2	0.4%	0.8%	1.1%		
Immigrant	32	7.0%	6.4%	2.0%	32	7.0%	6.4%	2.0%		
Migrant	0	0.0%	0.0%	0.3%	0	0.0%	0.0%	0.3%		
Title I	456	100.0%	39.4%	64.5%	456	100.0%	39.4%	64.5%		
Military Connected	2	0.4%	0.3%	2.7%	2	0.4%	0.3%	2.7%		
At-Risk	315	69.1%	47.2%	49.2%	315	69.1%	47.2%	49.1%		
Students by Instructional Program:										
-										


# Texas Education Agency 2020-21 Student Information (TAPR) PEREZ EL (227901190) - AUSTIN ISD - TRAVIS COUNTY

		n-Specia tion Rate		Special Education Rates				
Student Information	Campus	District	State	Campus	District	State		
Retention Rates by Grade:								
Kindergarten	0.0%	0.9%	1.4%	0.0%	2.2%	4.8%		
Grade 1	0.0%	0.6%	1.9%	0.0%	2.1%	3.2%		
Grade 2	0.0%	0.5%	1.0%	0.0%	0.5%	1.4%		
Grade 3	0.0%	0.2%	0.5%	0.0%	0.2%	0.6%		
Grade 4	0.0%	0.1%	0.3%	0.0%	0.6%	0.4%		

# Texas Education Agency 2020-21 Staff Information (TAPR) PEREZ EL (227901190) - AUSTIN ISD - TRAVIS COUNTY

	Campus			
Staff Information	Count/Average	Percent	District	State
Total Staff	56.2	100.0%	100.0%	100.0%
Professional Staff:	43.2	76.9%	64.7%	64.3%
Teachers	39.1	69.6%	50.3%	49.6%
Professional Support	2.1	3.8%	10.9%	10.6%
Campus Administration (School Leadership)	2.0	3.6%	3.0%	3.0%

# Texas Education Agency 2020-21 Staff Information (TAPR) PEREZ EL (227901190) - AUSTIN ISD - TRAVIS COUNTY



#### Texas Education Agency 2020-21 Staff Information (TAPR) PEREZ EL (227901190) - AUSTIN ISD - TRAVIS COUNTY

- Indicates there are no students in the group.
- \* Indicates results are masked due to small numbers to protect student confidentiality.
- \*\* When only one student disability or assessment group is masked, then the second smallest student disability or assessment group is masked regardless of size.
- n/a Indicates data reporting is not applicable for this group.
- ? Indicates that the data for this item were statistically improbable or were reported outside a reasonable range.

Link to: PEIMS Financial Standard Reports 2019-20 Financial Actual Report

(To open link in a new window, press the "Ctrl" key and click on the link.)