2020-21 Texas Academic Performance Report (TAPR)

District Name: AUSTIN ISD

Campus Name: RODRIGUEZ EL

Campus Number: 227901174

2021 Accountability Rating: Not Rated: Declared State of Disaster

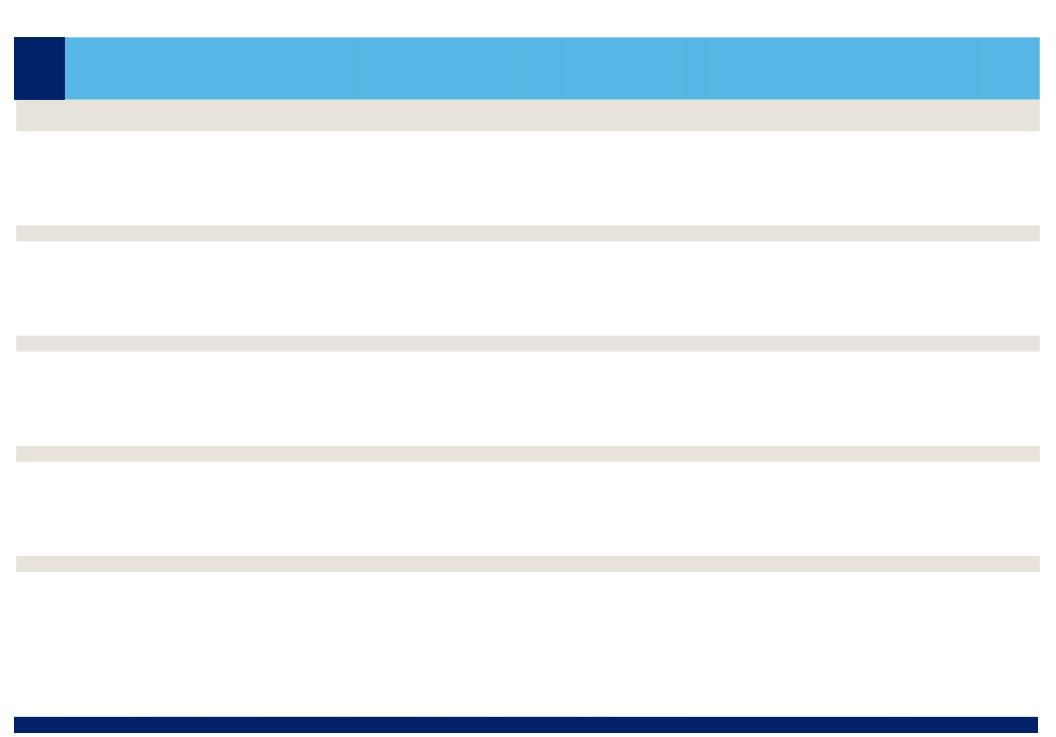
This page is intentionally blank.

Texas Education Agency 2020-21 STAAR Performance (TAPR) RODRIGUEZ EL (227901174) - AUSTIN ISD - TRAVIS COUNTY

Due to the cancellation of spring 2020 STAAR, 2021 and 2019 STAAR data are shown.

- * Indicates results are masked due to small numbers to protect student confidentiality.
- Indicates there are no students in the group.
- + Indicates that rates for reading and mathematics are based on the cumulative results from the first and second administrations of STAAR.

Texas Education Agency 2020-21 Bilingual Education/English as a Second Language %Agen Bilingual Education/English as a Second Langu




Texas Education Agency 2020-21 Bilingual Education/English as a Second Language (Current EB Students/EL) (TAPR) RODRIGUEZ EL (227901174) - AUSTIN ISD - TRAVIS COUNTY

Due to the cancellation of spring 2020 STAAR, 2021 and 2019 STAAR data are shown.

- * Indicates results are masked due to small numbers to protect student confidentiality.
- Indicates there are no students in the group.
- Blank cell indicates there are no data available in the group.






Texas Education Agency 2020-21 Attendance, Graduation, and Dropout Rates (TAPR) RODRIGUEZ EL (227901174) - AUSTIN ISD - TRAVIS COUNTY

State District Campus African Hispanic WhiteWhiteWhiteWhiteWhite

Texas Education Agency



Texas Education Agency 2020-21 College, Career, and Military Readiness (CCMR) (TAPR) RODRIGUEZ EL (227901174) - AUSTIN ISD - TRAVIS COUNTY

There is no data for this campus.

Texas Education Agency 2020-21 CCMR-Related Indicators (TAPR) RODRIGUEZ EL (227901174) - AUSTIN ISD - TRAVIS COUNTY

There is no data for this campus.

Texas Education Agency 2020-21 Other Postsecondary Indicators (TAPR)

Texas Education Agency 2020-21 Student Information (TAPR) RODRIGUEZ EL (227901174) - AUSTIN ISD - TRAVIS COUNTY

| Mem | ibership | Enrollment |
|--------|----------|------------|
| Campus | | |
| | | |
| | | |
| | | |
| | | |

Texas Education Agency 2020-21 Student Information (TAPR) RODRIGUEZ EL (227901174) - AUSTIN ISD - TRAVIS COUNTY

| | c | Mem | bership |) Inte | | Enro | ollment | | |
|--|--------|---------|--------------------|-------------|--------|-------------|----------|--------------------|---------------------------------|
| | Car | npus | Siuue | :11(5 | Car | npus | | | |
| Student Information | Count | Percent | District | State | Count | Percent | District | State | |
| Homeless | 2 | 0.5% | 0.8% | 1.1% | 2 | 0.5% | 0.8% | 1.1% | |
| Immigrant | 18 | 4.9% | 6.4% | 2.0% | 18 | 4.9% | 6.4% | 2.0% | |
| Migrant | 0 | 0.0% | 0.0% | 0.3% | 0 | 0.0% | 0.0% | 0.3% | |
| Title I | 366 | 100.0% | 39.4% | 64.5% | 366 | 100.0% | 39.4% | 64.5% | |
| Military Connected | 0 | 0.0% | 0.3% | 2.7% | 0 | 0.0% | 0.3% | 2.7% | |
| At-Risk | 243 | 66.4% | 47.2% | 49.2% | 243 | 66.4% | 47.2% | 49.1% | |
| Students by Distrbatil30a/3Program:14 re B* 0 d 1 J 1 j (| | | | | e B*y0 | 6.9d U 1 | իֆ.զ.օմ | 03360.14 | 281.2329.370.14ac B) |
| SL Education | 209 | 57.1% | 31.2% | 21.0% | 209 | 57.1% | 31.2% | 20.9% | |
| Talented Education | 24 | 6.6% | 12.3% | 8.3% | 24 | 6.6% | 12.3% | 8.3% | |
| lucation | 65 | 17.8% | 13.3% | 11.1% | ts 65 | 17.8% | 13.4% | 11.3% | |
| with Disabilities by Type of Primary Disabilit | y: | | | | | | | | |
| ents with Disabilities | 65 | | | | | | | | |
| f Primary Disability s with Inhelia: Dahr Babila (Instructional)] Ord 4 R | G9Ø &@ | A151/3% | m € 401223(| Disab215733 | 4329. | 5:2 (0.14 r | eB*₽d` | 1.11] []d0 | 0 j 389.66 432 43 (14]; |
| with Physical Disabilities | 20 | 30.8% | 18.3% | 21.3% | | | | | |
| s with Autism | * | * | 12.9% | 14.1% | | | | | |
| with Behavioral Disabilities | ** | ** | 18.3% | 20.6% | | | | | |

Texas Education Agency 2020-21 Student Information (TAPR) RODRIGUEZ EL (227901174) - AUSTIN ISD - TRAVIS COUNTY

| | | n-Specia tion Rate | | Speci R | ation | |
|------------------------|-----------|-----------------------|-------|------------|----------|-------|
| Student Information | Campus | District | State | Campus | District | State |
| Retention Ra | ates by G | rade: | | | | |
| Kindergarten | 0.0% | 0.9% | 1.4% | 0.0% | 2.2% | 4.8% |
| Grade 1 | 0.0% | 0.6% | 1.9% | 0.0% | 2.1% | 3.2% |
| Grade 2 | 0.0% | 0.5% | 1.0% | 0.0% | 0.5% | 1.4% |
| Grade 3 | 0.0% | 0.2% | 0.5% | 0.0% | 0.2% | 0.6% |
| Grade 4 | 0.0% | 0.1% | 0.3% | 0.0% | 0.6% | 0.4% |
| Grade 5 | 0.0% | 0.1% | 0.2% | 0.0% | 0.5% | 0.3% |
| Grade 6 | - | 0.0% | 0.2% | - | 0.0% | 0.3% |
| Grade 7 | - | 0.2% | 0.3% | - | 0.0% | 0.3% |
| Grade 8 | - | 0.0% | 0.2% | - | 0.0% | 0.4% |
| Grade 9 | - | 2.3% | 4.7% | - | 6.9% | 7.8% |

Class Size Averages by Grade and Subject (Derived from teacher responsibility records):

| Class Size Information | Campus | District | State |
|---------------------------|--------|----------|-------|
| Elementary: | | | |
| Kindergarten | 8.5 | 17.1 | 17.7 |
| Grade 1 | 11.5 | 17.4 | 18.0 |
| Grade 2 | 12.0 | 16.4 | 18.0 |
| Grade 3 | 10.0 | 16.4 | 18.2 |
| Grade 4 | 13.5 | 17.0 | 18.3 |
| Grade 5 | 20.0 | 21.0 | 19.8 |
| Grade 6 | - | 19.5 | 19.4 |
| Secondary: | | | |
| English/Language Arts | - | 15.8 | 15.7 |
| Foreign Languages | - | 18.9 | 17.8 |
| Mathematics | - | 17.2 | 16.9 |
| Science | - | 19.0 | 17.9 |
| Social Studies | - | 18.2 | 18.3 |

Texas Education Agency 2020-21 Staff Information (TAPR) RODRIGUEZ EL (227901174) - AUSTIN ISD - TRAVIS COUNTY

| | Campus | s | | |
|---|------------------|-----------|----------|--------|
| Staff Information | Count/Average | Percent | District | State |
| | | | | |
| Total Staff | 52.6 | 100.0% | 100.0% | 100.0% |
| | | | | |
| Professional Staff: | 45.6 | 86.7% | 64.7% | 64.3% |
| Teachers | 39.1 | 74.3% | 50.3% | 49.6% |
| Professional Support | 3.5 | 6.7% | 10.9% | 10.6% |
| Campus Administration (School Leadership) | 3.0 | 5.7% | 3.0% | 3.0% |
| Educational Aides: | 7.0 | 13.3% | 9.3% | 10.6% |
| Librarians and 1000 RG14 re B10 d 1 J 1 | d 0 J 0 j 456.48 | 407.8 0.1 | | |

J 1 j 🖸 d 0 J 0 j 389.23 407.8 67.1 385.30 d 1 Fu

Texas Education Agency 2020-21 Staff Information (TAPR) RODRIGUEZ EL (227901174) - AUSTIN ISD - TRAVIS COUNTY

| | Campus | Campus | | | |
|--------------------------------|---------------|---------|----------|-------|---|
| Staff Information | Count/Average | Percent | District | State | |
| | | | | | |
| Number of Students per Teacher | 9.4 | n/a | 13.6 | 14.5 | |
| | | | | | |
| Staff Information | Campus | | District | | S |
| Experience | | | | | |

TEA | Governance and Accountability | Performance Reporting

Texas Education Agency 2020-21 Staff Information (TAPR) RODRIGUEZ EL (227901174) - AUSTIN ISD - TRAVIS COUNTY

- Indicates there are no students in the group.
- * Indicates results are masked due to small numbers to protect student confidentiality.
- ** When only one student disability or assessment group is masked, then the second smallest student disability or assessment group is masked regardless of size.
- n/a Indicates data reporting is not applicable for this group.
- ? Indicates that the data for this item were statistically improbable or were reported outside a reasonable range.

Link to: PEIMS Financial Standard Reports 2019-20 Financial Actual Report

(To open link in a new window, press the "Ctrl" key and click on the link.)